

- Quick Start Guide (this document)
 - DAD
 - RS232 serial cable
 - USB csble
- CP2110 evaluation board (pictured)
- The CP2110 Evaluation Kit contains the following:

ntertace.

The CP2110 HID USB-to-UART smart-interface family provides a simple solution for connecting UART serial peripheral-based designs to USB using a minimum of components and PCB space without needing to install or certify a driver. The CP2110 devices include a USB 2.0 full-speed function controller, USB transceiver, oscillator, One-Time Programmable ROM, and one UART

CP2110 HID USB-TO-UART EVALUATION KIT QUICK-START GUIDE



EVALUATION BOARD/KIT IMPORTANT NOTICE

Silicon Laboratories Inc. and its affiliated companies ("Silicon Labs") provides the enclosed evaluation board/kit to the user ("User") under the following conditions:

This evaluation board/kit ("EVB/Kit") is intended for use for ENGINEERING DEVELOPMENT, TESTING, DEMONSTRATION, OR EVALUATION PURPOSES ONLY and is not a finished end-product fit for general consumer use. ANY OTHER USE, RESALE, OR REDISTRIBUTION FOR ANY OTHER PURPOSE IS STRICTLY PROHIBITED. This EVB/Kit is not intended to be complete in terms of required design-, marketing-, and/or manufacturing-related protective considerations, including product safety and environmental measures typically found in end products that incorporate such semiconductor components or circuit boards. As such, persons handling this EVB/Kit must have electronics training and observe good engineering practice standards. As a prototype not available for commercial reasons, this EVB/Kit does not fall within the scope of the European Union directives regarding electromagnetic compatibility, restricted substances (RoHS), recycling (WEEE), FCC, CE or UL, and therefore may not meet the technical requirements of these directives or other related directives.

Should this EVB/Kit not meet the specifications indicated in the User's Guide, the EVB/Kit may be returned within 30 days from the date of delivery for a full refund. THE FOREGOING WARRANTY IS THE EXCLUSIVE WARRANTY MADE BY SILICON LABS TO USER, IS USER'S SOLE REMEDY, AND IS IN LIEU OF ALL OTHER WARRANTIES, EXPRESSED, IMPLIED, OR STATUTORY, INCLUDING ANY WARRANTY OF MERCHANTABILITY, NONINFRINGEMENT, DESIGN, WORKMANSHIP, OR FITNESS FOR ANY PARTICULAR PURPOSE.

User assumes all responsibility and liability for proper and safe handling of the EVB/Kit. Further, User indemnifies Silicon Labs from all claims arising from User's handling or use of the EVB/Kit. Due to the open construction of the EVB/Kit, it is User's responsibility to take any and all appropriate precautions with regard to electrostatic discharge.

EXCEPT TO THE EXTENT OF THE INDEMNITY SET FORTH ABOVE, NEITHER PARTY SHALL BE LIABLE TO THE OTHER FOR ANY INDIRECT, SPECIAL, INCIDENTAL, OR CONSEQUENTIAL DAMAGES.

Neither Silicon Labs nor User is obligated to perform any activities or conduct any business as a consequence of using the EVB/Kit, and neither party is entitled to any form of exclusivity with respect to the EVB/Kit.

Silicon Labs assumes no liability for applications assistance, customer product design, software performance, or infringement of patents or services described herein.

Please read the User's Guide and, specifically, the Warnings and Restrictions notice in the User's Guide prior to handling the EVB/Kit. This notice contains important safety information about temperatures and voltages. For additional environmental and/or safety information, please contact a Silicon Labs application engineer or visit www.silabs.com/support/quality.

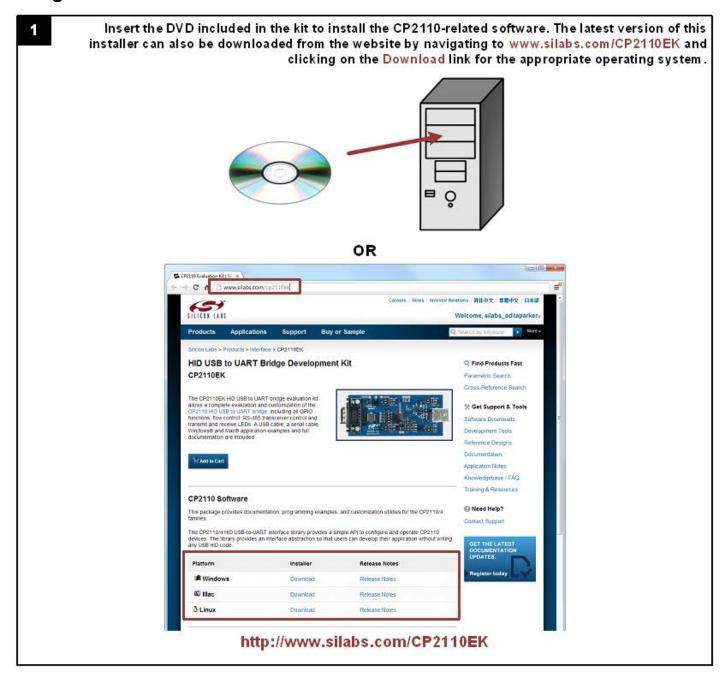
No license is granted under any patent right or other intellectual property right of Silicon Labs covering or relating to any machine, process, or combination in which the EVB/Kit or any of its components might be or are used.

User's use of this EVB/Kit is conditioned upon acceptance of the foregoing conditions. If User is unwilling to accept these conditions, User may request a refund and return the EVB/Kit to Silicon Labs in its original condition, unopened, with the original packaging and all documentation to:

Mailing Address: 400 W. Cesar Chavez Austin, TX 78701

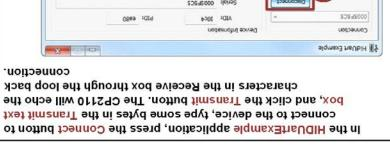
Copyright © 2013 by Silicon Laboratories Rev. 0.3 10/13

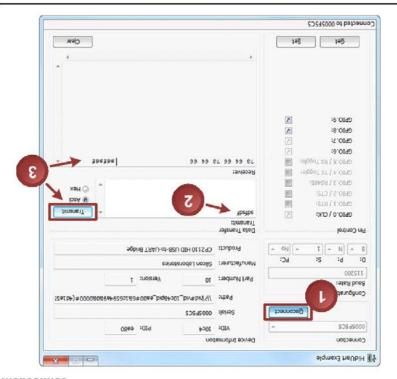
A. Getting Started












CP2110



B. Relevant Documentation

Application Motes:

www.silabs.com/interface-appnotes

- AN721: CP210x/CP211x Device Customization Guide
 AN433: CP2110 HID to UART API Specification
- AN434: CP2110 Interface Specification

Device Information: http://www.silabs.com/smartinterface

Data Sheets:

http://www.silabs.com/smartinterface—JSB to UART Bridges—Documentation tab—Data Sheet section

Users Guides

http://www.silabs.com/smartinterface—JSB to UART Bridges—Documentation tab—User Guides section

MCU Knowledge Base:

www.silabs.com→Support→Knowledge Base

Contact an Applications Engineer:

www.silabs.com->Support->Contact Technical Support

Quality Documents: www.silabs.com/quality

The CP2110 device will appear as an HID device in Device Manager in Windows. As an HID device, the CP2110 can be accessed using standard Windows USB HID functions. Silicon Labs provides a DLL with the CP2110 install process.

