

Inductors for Power Circuits

Wound Ferrite

RLF Series

RLF7030 Type

RLF7030



protection circuit/device or providing backup circuits in your equipment.

REMINDERS FOR USING THESE PRODUCTS

Before using these products, be sure to request the delivery specifications.

SAFETY REMINDERS

Please pay sufficient attention to the warnings for safe designing when using these products.

REMINDERS ○ The storage period is less than 6 months. Be sure to follow the storage conditions (Temperature: 5 to 30°C, Humidity: 10 to 75% RH or less). If the storage period elapses, the soldering of the terminal electrodes may deteriorate. O Do not use or store in locations where there are conditions such as gas corrosion (salt, acid, alkali, etc.). O Before soldering, be sure to preheat components. The preheating temperature should be set so that the temperature difference between the solder temperature and chip temperature does not exceed 150°C. Soldering corrections after mounting should be within the range of the conditions determined in the specifications. If overheated, a short circuit, performance deterioration, or lifespan shortening may occur. O When embedding a printed circuit board where a chip is mounted to a set, be sure that residual stress is not given to the chip due to the overall distortion of the printed circuit board and partial distortion such as at screw tightening portions. Self heating (temperature increase) occurs when the power is turned ON, so the tolerance should be sufficient for the set thermal design. O Carefully lay out the coil for the circuit board design of the non-magnetic shield type. A malfunction may occur due to magnetic interference. ○ Use a wrist band to discharge static electricity in your body through the grounding wire. O Do not expose the products to magnets or magnetic fields. O Do not use for a purpose outside of the contents regulated in the delivery specifications. O The products listed on this catalog are intended for use in general electronic equipment (AV equipment, telecommunications equipment, home appliances, amusement equipment, computer equipment, personal equipment, office equipment, measurement equipment, industrial robots) under a normal operation and use condition. The products are not designed or warranted to meet the requirements of the applications listed below, whose performance and/or quality require a more stringent level of safety or reliability, or whose failure, malfunction or trouble could cause serious damage to society, person or property. If you intend to use the products in the applications listed below or if you have special requirements exceeding the range or conditions set forth in the each catalog, please contact us. (1) Aerospace/Aviation equipment (8) Public information-processing equipment (2) Transportation equipment (cars, electric trains, ships, etc.) (9) Military equipment (3) Medical equipment (10) Electric heating apparatus, burning equipment (4) Power-generation control equipment (11) Disaster prevention/crime prevention equipment (5) Atomic energy-related equipment (12) Safety equipment (6) Seabed equipment (13) Other applications that are not considered general-purpose (7) Transportation control equipment applications When designing your equipment even for general-purpose applications, you are kindly requested to take into consideration securing

公TDK

Inductors for Power Circuits Wound Ferrite

Product compatible with RoHS directive Halogen-free Compatible with lead-free solders

Overview of RLF7030 Type

FEATURES


O Magnetic shield type wound inductor for power circuits.

O Using flat-square wire for winding, that is rising space factor, these inductors can reduce DC resistance and suppress calorific value.

APPLICATION

LCDs, AV equipment, gaming equipment, industrial equipment, other electrical devices

PART NUMBER CONSTRUCTION



OPERATING TEMPERATURE RANGE, PACKAGE QUANTITY, PRODUCT WEIGHT

	Temperat	ure range	Package quantity	Individual weight
Туре	Operating Storage temperature* temperature**			
	(° C)	(° C)	(pieces/reel)	(mg)
RLF7030	-40 to +125	-40 to +125	1000	650

* Operating temperature range includes self-temperature rise.

** The Storage temperature range is for after the circuit board is mounted.

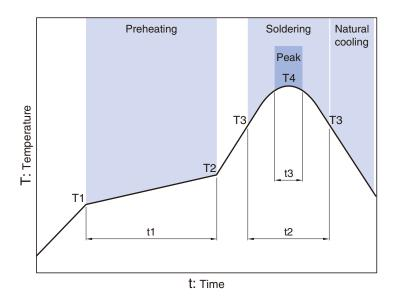
RoHS Directive Compliant Product: See the following for more details related to RoHS Directive compliant products. http://product.tdk.com/en/environment/rohs/
Halogen-free: Indicates that CI content is less than 900ppm, Br content is less than 900ppm, and that the total CI and Br content is less than 1500ppm.

A Please be sure to request delivery specifications that provide further details on the features and specifications of the products for proper and safe use.

Please note that the contents may change without any prior notice due to reasons such as upgrading.

公ΤDK

RECOMMENDED REFLOW PROFILE



Preheating		Soldering	Soldering			
Temp. Time		Temp.	Time	Temp.	Time	
T1	T2 t1		Т3	t2	T4	t3
150°C	180°C	60 to 120s	230°C	30s	250°C	5s

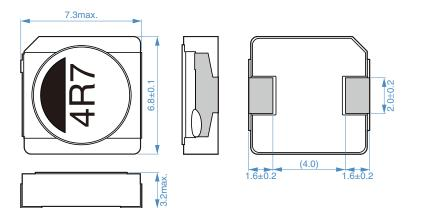
A Please be sure to request delivery specifications that provide further details on the features and specifications of the products for proper and safe use. Please note that the contents may change without any prior notice due to reasons such as upgrading.

⊗TDK

⊗TDK

RLF7030 Type

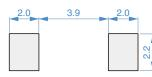
SHAPE & DIMENSIONS





Dimensions in mm

RECOMMENDED LAND PATTERN



Dimensions in mm

A Please be sure to request delivery specifications that provide further details on the features and specifications of the products for proper and safe use. Please note that the contents may change without any prior notice due to reasons such as upgrading.

RLF7030 Type

ELECTRICAL CHARACTERISTICS

CHARACTERISTICS SPECIFICATION TABLE

L		L measuring frequency	DC resistance	Rated curre	ent*	Part No.
				Isat	Itemp	
(µH)	Tolerance	(kHz)	(m Ω)typ.	(A)max.	(A)max.	
1	±30%	100	7.3±20%	7.9	6.4	RLF7030T-1R0N6R4
1.5	±30%	100	8.0±20%	6.5	6.1	RLF7030T-1R5N6R1
2.2	±20%	100	10±20%	5.5	5.4	RLF7030T-2R2M5R4
3.3	±20%	100	17.4±20%	4.4	4.1	RLF7030T-3R3M4R1
4.7	±20%	100	26±20%	3.5	3.4	RLF7030T-4R7M3R4
6.8	±20%	100	37.3±20%	3.0	2.8	RLF7030T-6R8M2R8

* Rated current: smaller value of either Isat or Itemp.

Isat: When based on the inductance change rate (30% below the nominal value)

Itemp: When based on the temperature increase (Temperature increase of 40°C by self heating)

\bigcirc Measurement equipment

Measurement item	Product No.	Manufacturer
L	4194A	Keysight Technologies
DC resistance	VP-2941A	Panasonic
De l'éclétaries	VI EUTIN	Tanacomo
Rated current Isat	4285A+42841A+42842C	Keysight Technologies
nated current isat		Reysignt reciniciogies

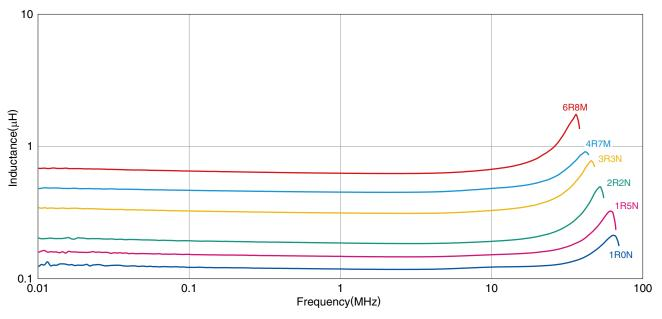
* Equivalent measurement equipment may be used.

A Please be sure to request delivery specifications that provide further details on the features and specifications of the products for proper and safe use. Please note that the contents may change without any prior notice due to reasons such as upgrading.

⊗TDK

ELECTRICAL CHARACTERISTICS

L FREQUENCY CHARACTERISTICS GRAPH



 \bigcirc Measurement equipment

Product No.	Manufacturer				
4294A	Keysight Technologies				
* Equivalent measurement equipment may be used.					

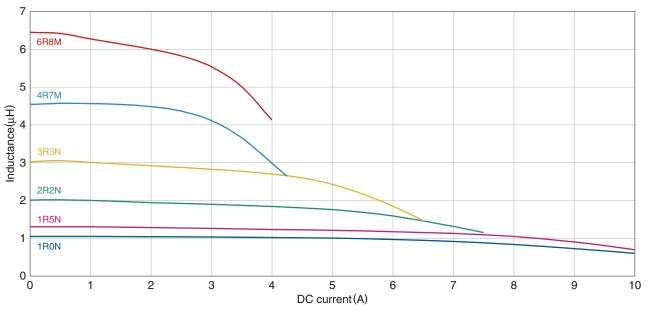
A Please be sure to request delivery specifications that provide further details on the features and specifications of the products for proper and safe use. Please note that the contents may change without any prior notice due to reasons such as upgrading.

⊗TDK

RLF7030 Type

ELECTRICAL CHARACTERISTICS

□ INDUCTANCE VS. DC BIAS CHARACTERISTICS GRAPH



 \bigcirc Measurement equipment

Product No. Manufacturer 4285A+42841A+42842C Keysight Technologies

* Equivalent measurement equipment may be used.

⊗TDK

A Please be sure to request delivery specifications that provide further details on the features and specifications of the products for proper and safe use. Please note that the contents may change without any prior notice due to reasons such as upgrading.

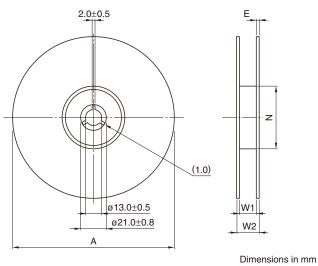
⊗TDK

INDUCTORS

RLF7030 Type

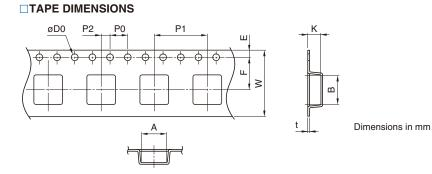
PACKAGING STYLE

REEL DIMENSIONS



Туре	А	W1	W2	Ν	E
RLF7030	ø330	16.4	22.4	ø50	2

* These values are typical values.



Туре	А	В	øD0	Е	F	P0	P1	P2	W	K	t
RLF7030	7.4	7.6	1.5+0.10/-0	1.75±0.1	7.5±0.1	4.0±0.1	10.0±0.1	2.0±0.1	16.0±0.3	3.6	0.4

A Please be sure to request delivery specifications that provide further details on the features and specifications of the products for proper and safe use. Please note that the contents may change without any prior notice due to reasons such as upgrading.